


# Snapshot

OFFICE MARKET
H 1 2023
GENEVA | SWITZERLAND



AUGUST 2023





## **Overview**

The Geneva office investment market remains affected by inflationary trends and rising interest rates. Investment volume fell by 78% year-on-year.

Although the latest figures show a slowdown in inflation, the indirect effects of the rise in the reference interest rate are holding back the fall in inflation.

The sector is going through an adjustment period, evidenced by:

- · the adjustment of risk premiums,
- the energy regulations, and
- the financing conditions.

On the rental market, the supply of office space is increasing slowly due to the high level of construction in the canton. At 6.7%, availability remains high by national standards.

Despite a slight increase in supply, rents for prime space rose to some extent in the first half of 2023, thanks to the shortage of office space in the downtown's key sectors.

However, we expect rent levels to ease between now and the end of the year, due to a moderate economic growth and a continuing increase in supply. More than 60,000 sqm of office space was delivered during the first half of the year, including:

- Esplanade3 (PAV), 34,000 sqm
- · Les Atmosphères (Airport), 19,300 sqm
- Trèfle d'Or (Lancy), 5,750 sqm

While there is a sustained demand for offices meeting new standards of comfort, almost 20% of new space remains available.

However, the eventual relocation of companies historically based in the city centre to outlying areas augurs well for a rapid recovery in these areas.

#### **Key indicators**

189.8 M

Transactions volume in CHF

4.85 M

Stock in sqm

6.7% Availability rate

% 2.9% Prime gross yield

#### Letting

Total stock	4,845,000 sqm GFA
growth over 1 year	+ 1.4%
Availability rate	6.7%
Prime rent	960 CHF/sqm/year
Pipeline by 2027	488,000 sqm GFA

Status as of 04.08.2023 (source: FAO)

#### Investment

Transactions volume 2022	CHF 1,372,106,500
Transactions volume H1 2022	CHF 872,676,000
Transactions volume H1 2023	CHF 189,803,400
growth compared with H1 2022	- 78.3%
Prime gross yield	2.9%



2023 SPGI Geneva SA. All rights reserved.





## Letting

The Geneva office rental market is growing steadily, with 64,400 sqm delivered since the start of the year.

The demand for modern, well-equipped office space, combined with the canton's economic development, has contributed to its dynamism.

New developments on the outskirts of the city offer modern facilities that are often less expensive than in the city centre, at an average of CHF 450 per sqm per year in the Pont-Rouge and Étang districts.

In addition, they better meet current requirements in terms of facilities and accessibility, which is encouraging companies to consider alternatives outside the centre.

With a shortage of skilled labour, companies are looking to design a stimulating and attractive environment to attract and retain the best talent, as well as encouraging creativity and innovation.

However, longer absorption periods are having a temporary impact on the rental of new space.

During the first half of 2023, the PAV, Lancy and Airport sectors saw an increase in their respective availability rates of between 10 and 30 percentage points. Availability in the canton then naturally rose to 6.7%.

In the city centre, the situation appears to have remained stable, with sustained demand, despite the upcoming departures of major players from the CBD to the suburbs.

While foreign companies are still attracted to the CBD left bank sector, Geneva-based players will keep welcoming their clients, who are used to receiving advice in storied buildings, in the Banking district. Nevertheless, the trend towards relocating tertiary activities to new districts may eventually have an impact on the immediate periphery of the downtown.

Faced with changing demand and new energy standards, a growing number of owners of "ageing" buildings are considering their future strategies:

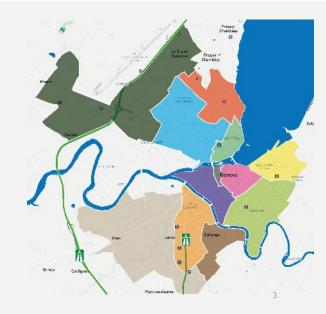
- renovation as office space,
- conversation in housing, etc.

#### MARKET OUTLOOK

Offer $ \begin{array}{c cccc} CBD & \longrightarrow & CBD & \longrightarrow \\ \hline City / PAV & \nearrow & City & \nearrow \\ \hline Periphery & \longrightarrow & Periphery & \nearrow \\ \hline CBD & \longrightarrow & CBD & \longrightarrow \\ \hline Demand & City / PAV & \longrightarrow & City & \searrow \\ \hline \end{array} $
Periphery $\longrightarrow$ Periphery $\nearrow$ CBD $\longrightarrow$ CBD $\longrightarrow$
$CBD \longrightarrow CBD \longrightarrow$
<b>Demand</b> City / PAV $\longrightarrow$ City $\searrow$
Periphery $\longrightarrow$ Periphery $\longrightarrow$
CBD $\longrightarrow$ CBD $\longrightarrow$
Rent City / PAV → City >>
Periphery $\longrightarrow$ Periphery $\longrightarrow$

#### **Sectors indicators**

	Rent	Availability	
	CHF/sqm	% of stock	
CBD left bank	from 650 to 960	1.7 %	
Banking district	from 550 to 700	2.0 %	
CBD right bank	from 425 to 725	3.0 %	
Eaux-Vives	from 450 to 650	2.75 %	
Champel	from 400 to 525	3.75 %	
UN district	from 375 to 550	4.75 %	
Servette - Petit-Saconnex	from 300 to 425	4.5 %	
Plainpalais	from 350 to 525	4.25 %	
Carouge	from 250 to 500	2.8 %	
PAV (Praille-Acacias-Vernets)	from 300 to 575	3.3 %	
Lancy - Onex	from 250 to 375	10.1 %	
Airport - Vernier - Meyrin	from 250 to 450	20.2 %	
	Banking district  CBD right bank  Eaux-Vives  Champel  UN district  Servette - Petit-Saconnex  Plainpalais  Carouge  PAV (Praille-Acacias-Vernets)  Lancy - Onex	CHF/sqm           CBD left bank         from 650 to 960           Banking district         from 550 to 700           CBD right bank         from 425 to 725           Eaux-Vives         from 450 to 650           Champel         from 400 to 525           UN district         from 375 to 550           Servette - Petit-Saconnex         from 300 to 425           Plainpalais         from 350 to 525           Carouge         from 250 to 500           PAV (Praille-Acacias-Vernets)         from 300 to 575           Lancy - Onex         from 250 to 375	







## Investment

In the first half of 2023, there were fewer and smaller offers than in the previous year on the commercial real estate investment market.

At CHF 189.5 million, the transactions volume of office properties fell sharply year on year. Despite a certain availability of capital, investors are currently more cautious in their decisions and are delaying their commitments.

They are now showing a degree of vigilance in their assessment of the risks associated with office investments. This wait-and-see attitude is having an impact on market liquidity.

For example, insurance companies and pension funds are reducing their exposure to the commercial segment. While this trend does not necessarily suggest a period of selling, it does indicate a reduction in the weighting in their portfolios.

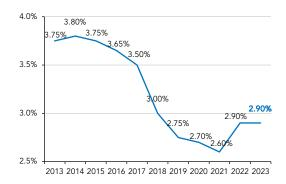
Prime properties, on the other hand, are more resilient to changes in the economic climate and therefore continue to attract investors' attention. The sale of a commercial property at rue du Rhône 86 for CHF 133 million, i.e., more than CHF 60,000 per sqm, symbolises a resumption of activity after a 5-month lull.

In this segment, the fall in the 10-year Swiss government bonds' yield has stabilised the estimated prime gross yield at 2.9%.

In view of a monetary easing, driven by a slowdown in inflation, the office investment market could rebound in the second half.

Several institutional investors have large reserves of equity, giving them the capacity to invest in new assets or renovate existing stock.

#### ESTIMATED PRIME GROSS YIELD



#### Top 10 largest transactions in 2023

	Address	Sector	<b>Area</b> sqm	Price CHF	CHF/sqm
1	Rue du Rhône 86 / Place de Longemalle 2-4	CBD left bank	2,180	133,000,000	61,010
2	Route de Suisse 154 (internal transfer)	Versoix	990	19,600,000	19,800
3	Rue de Lausanne 54 (for 455/1000)	CBD right bank	1,815	11,700 000	6,445
4	PPE units (3588-101, 3589-101, 3590-101 & 3591-101) for 110/1000	Eaux-Vives	n.d.	4,409,864	n.d.
5	Quai Gustave Ador 30 / rue du Roveray 2 (for 152.4/1000)	Eaux-Vives	n.d.	4,200,000	n.d.
6	Rue du Collège 19 (for 93/1000)	Carouge	n.d.	2,380,000	n.d.
7	Quai du Seujet 12-14 (for 6.5/1000)	Plainpalais	n.d.	2,200,000	n.d.
8	Route de l'Aéroport 10 (for 3/100)	Airport	n.d.	2,000,000	n.d.
9	Boulevard des Philosophes 23 (for 96/1000)	Plainpalais	n.d.	1,963,000	n.d.
10	Avenue de Sécheron 6	UN district	300	1,500,000	5,000

2023 SPGI Geneva SA. All rights reserved.

Status at 04.08.2023 (source: FAO)

4





#### SPGI Geneva SA

Rue Ferdinand-Hodler 23 1207 Geneva Tel +41 (0)22 707 46 00 geneva@spgi.ch | geneva.spgi.ch

#### Disclaimer

The statements and interpretations expressed in this publication have been produced by SPGI Geneva SA. No information disclosed in this report constitutes professional advice. Each individual or institution must independently verify the accuracy of the data if he or she intends to make personal or professional use of it. SPGI Geneva SA and its employees shall not be held collectively or individually liable for any damage resulting from the use of or reliance on this report. No part of this report may be reproduced or transmitted in any form or by any means without the prior permission of SPGI Geneva SA. SPGI Geneva SA reserves the right to institute criminal or civil proceedings for any unauthorised use, distribution or infiningement of this intellectual property.